Molteni & C

SCRIBA— PATRICIA URQUIOLA 2010



A desk with very clean lines and a decoratively perforated top support element that conveys a sense of lightness. Wood surfaces, a practical lateral drawer, a clever book support element in painted sheet metal and a side pocket in hide leather complete the desk.

FEATURES

Clear-cut lines for this writing desk. Top in wood, a practical side drawer, a clever bookshelf support in lacquered sheet metal and a side pouch in hide leather complete this writing desk. The pouch cannot be added later, but must be ordered along with the desk. The bookshelf support rests on the top and can therefore be positioned on the side and in the direction desired.

DATASHEET

REGISTERED DESIGN

XII.2014

1-3

Dimensions in millimeters and inches. The right to discontinue and make changes is reserved. This information is based on the latest product information available at the time of printing.

SCRIBA— PATRICIA URQUIOLA

FINISHES

WOODEN PARTS FINISHES (TOP AND L SHAPE LEG)

American walnut - light elm - dark elm

FINISH OF MATT LACQUERED PARTS (FRETWORK LEG AND DRAWER BLOCK)

in the Molteni range of matt colours

HIDE LEATHER FINISHES (SIDE POUCH)

natural - black - dark brown - white - ivory - dove grey

red - hazelnut - tobacco - hunter green - mud green - almond

Molteni & C

TECHNICAL INFORMATION

FRETWORK LEG

Panel composed of a central section in phenolic HPL laminate with exterior sheet aluminium 1 mm thick painted in the colours of the "Molteni Range". Feet in plastic material.

2—

ГОР

Honeycomb core wood panel, finished with sliced Elm veneer (Ulmus rubra) or American walnut (Juglans nigra).

LEG

Chipboard panel. Finished with sliced Elm or American walnut veneer. Adjustable plastic feet.

POUCH / POUCH WITH LAMP

In vegetable tanned hide stained in the sample colours.

BOOKSHELF SUPPORT

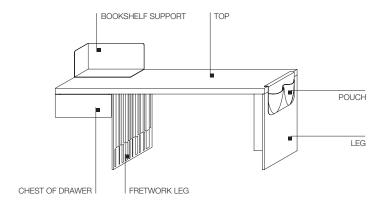
Folded sheet aluminium 1 mm thick painted in the colours of the "Molteni Range".

CHEST OF DRAWER

Wood particleboard with melamine facing painted in the colours of the "Molteni Range".

TRAY DRAWER

Wood particleboard with melamine facing.



DATASHEET

REGISTERED DESIGN

XII.2014

SCRIBA— PATRICIA URQUIOLA 2010

DIMENSIONS

writing desk W 1500 D 500 H 718 $\,$

W 59" D 19 3/4" H 28 1/4"

left version



Molteni & C

3—

accessories

SCR1 dx - sx

pouch W 320 H 300 W 12 5/8" H 11 7/8"

pouch with lamp W 320 H 300 W 12 $^{5/8}{\rm ''}$ H 11 $^{7/8}{\rm ''}$



bookshelf support W 500 H 210 D 210 W 59" D 8 $^{1}\!/^{4}$ H 8 $^{1}\!/^{4}$

writing desk W 1840 D 500 H 718

W 72 1/2" D 19 3/4" H 28 1/4"

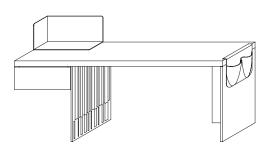
left version

SCR2 dx - sx



example of complete writing desk

left version



DATASHEET


REGISTERED DESIGN

XII.2014

FINISHES

	MATT LACQUER/ OPEN GRAIN LACQUER	GLOSSY LACQUER	COLOURED GLASS	ETCHED COLOURED GLASS
CHALK WHITE	•	•	•	•
IVORY	•			
PEARL	•	•	•	•
SILICA	•	•	•	•
SAND	•	•	•	•
PLATINUM	•	•	•	•
DUNE	•	•	•	•
CLAY	•	•	•	•
DOLOMITE GREY	•	•	•	•
BORDEAUX	•	•	•	•
МОКА	•	•	•	•
ORANGE	•	•	•	•
MUSTARD	•	•	•	•
CARAMEL	•	•	•	•
LIGHT BLUE GREY	•	•	•	•
AQUAMARINE	•	•	•	•
VENETIAN RED	•	•	•	•
LEAD	•	•	•	•
ANTHRACITE	•	•	•	•
BLACK	•	•	•	•
LESSLESS RED only matt lacquer	•			

FINISHES



MILLERIGHE GLISS QUICK FRONT CHALK WHITE PEARL NATURAL DOOR FRAME, TRACK COVERING PROFILES BROWN ALUMINIUM DARK CARTAPAGLIA GLISS QUICK, GLISS WALK-IN FRONT

Millerighe dark finish available also for Gliss Walk-In

where specifically indicated in the pricelist

WHITE

ANTHRACITE